



creating imaginative solutions... ...providing inspirational working environments

# 0114 229 3080

e sales@bi-direct.co.uk w bi-direct.co.uk



## HOOD SEATING ARE PASSIONATE ABOUT YOUR HEALTH AND WELL-BEING. WE BRING YOU OUR FAST-TRACK ERGONOMIC TASK SEATING RANGE.



ALL OUR FAST-TRACK CHAIRS ARE BS 5459 ACCREDITED



**NEXT DAY DELIVERY** 

## **FAST-TRACK** PERFORMANCE SEATING



## HOOD PHILOSOPHY

## **VE HAD A VISION TO CREATE SIMPLE-TO-USE ERGONOMIC CHAIRS** THAT WOULD FIT EVERYBODY, **EVERYWHERE. RESOURCES ARE** PRECIOUS, SO A SUSTAINABLE, LONG-LIFE DESIGN WAS **ESSENTIAL WHILST OFFERING AFFORDABILITY FOR ALL. AT HOOD, WE DELIVER OUR RANGE OF UNIQUE CHAIRS QUICKLY TO OUR RESPECTED DEALER NETWORK WITH A PERSONAL SERVICE AND COMMITMENT TO LONG-TERM RELATIONSHIPS.**

We all deserve to have our bodies supported correctly. Hood Seating encourages dynamic movement to improve our blood flow so we feel great and are focused to work. Hood delivers healthy, affordable seating for everyone.

Where once ergonomics was about preventing or mitigating harm, it is now about helping people be more healthy, productive and active.

High-end seating manufacturers recognise the importance of muscle movement and engineer chairs to encourage people to shift position whilst seated. This movement stimulates the muscles; increases blood flow, relieves pressure points, and helps with concentration.

The mechanisms that enable this movement are no longer the exclusive domain of expensive chairs and can now be found throughout the Hood range. Healthy seating is no longer the luxury for the few but an affordable solution for everyone. Comfortable employees typically work better; are happier and reduce the sick days an organisation can suffer. Hygiene, too, is improved by using modern materials such as mesh which offers ventilation and is easy to clean.

Our unique patented chairs have been designed so that every component can be removed and replaced to deliver extreme product longevity. Replacing damaged parts is good for our environment too.

You can be confident your Hood chair will always deliver at peak performance and outstanding return on investment. 

## i29'S ERGONOMIC ENGINEERING DELIVERS SUPERB SUPPORT AND DYNAMIC MOVEMENT.

The i29's patented floating lumbar/pelvic support system and intuitive controls make it a favourite for people with back pain and trauma. Users from 5'2" to 6'6" get support and dynamic movement from the moment they sit in the i29.

The i29 boasts one of the most intuitive mechanisms on the market. With three easy-to use pictorial controls on the right-hand side operating seat height, seat depth and advanced dynamic movement, the back can also be locked at any angle from 90° to 145°. This knee tilt mechanism has the first articulation at the underside of the thighs and the second point under your sitting bones (ischial tuberosities), delivering constant support in active mode and reducing pressure on the underside of the thighs.

The extendable direct tension control adjusts the resistance of the chair to balance users weighing from 8 to 23.5 stone.

Our patented floating lumbar support automatically moves with you when in dynamic mode, giving continuous lumbar support. The chair's split back is designed to deliver independent upper back support as well as ensuring the patented lumbar system protects the lower regions – keeping the user's pelvis rotated.

The back can easily be height adjusted for each user's anthropometric measurements by releasing two buttons on the back of the chair.

The i29 is fitted with an aluminium five-star base as standard. The chair can be also be enhanced with optional features. Two different styles of optional headrests are available and may be retro-fitted – the Executive headrest is ideal for 24/7 use and managerial areas, and the Ergonomic headrest provides more adjustment.

The 4D multi-functional arms incorporate three buttons to adjust the length, width and height. The soft yet durable armpads can also be angled to suit. If customers prefer their chair without arms, they can be removed easily leaving the design uncompromised and safe for users. Another useful option is a coat hanger which can be attached to the back of the chair keeping jackets and coats uncrumpled and safely off the floor.



## **FEATURES**

The i29 has been designed to continuously support the human body and encourage dynamic movement without compromising style. i29 provides superb ergonomic support and delivers ultimate comfort to a range of anthropometric body sizes in a wide range of positions, making it the ideal sitting solution for a variety of tasks and environments and for people with back issues. 10 year warranty.

### **AT A GLANCE**

Thoracic Support (upper back & shoulders) Floating lumbar and pelvic support for lower back comfort Locking height-adjustable aluminium back Pictorial buttons – simple and easy to adjust Direct tension control Dual-pivot mechanism Waterfall seat for behind the knee comfort Fully adjustable 4D arms





WITHOUT HEADREST Shown with mesh seat

WITH ERGONOMIC HEADREST Shown with fabric seat WITH EXECUTIVE HEADREST Shown with mesh seat

## THE i29'S DUAL SPRING MECH DELIVERS INFINITE TILT-LOCK POSITIONS AND ITS FLOATING LUMBAR PROVIDES SUPERB LOWER-BACK SUPPORT.

- A Optional headrests with height and angle adjustment (can be retro-fitted). Ergonomic headrest shown.
- **B** Upper back designed for great thoracic support.
- **C** Aluminium height-adjustable backrest locking in three positions.
- **D** Floating lumbar and pelvic support for lower back comfort.
- E Intuitive, pictorial three lever control to activate seat height, seat slide and dynamic movement, allowing users infinite lock positions.
- F Extendable direct tension control.
- G Alloy mechanism finishes.
- H Dual pivot mechanism.
- I Rounded waterfall seat front. Fabric seat shown.
- J Multifunctional armrests with soft touch pads.
- K Aluminium five-star base as standard.



## **FAST-TRACK SPEC**

We believe passionately in the benefits of using mesh upholstery on our products due to the practical and health benefits which include hygiene, comfort, ventilation, support and durability. Hood fast-track i29 chairs offer black soft weave mesh on both the seat and back, as well as a contoured foam upholstered seat option in black fabric option.







ERGONOMIC HEADREST Height & tilt adjustment

EXECUTIVE HEADREST Height adjustment







UPHOLSTERED CUSHION SEAT Fabric upholstery

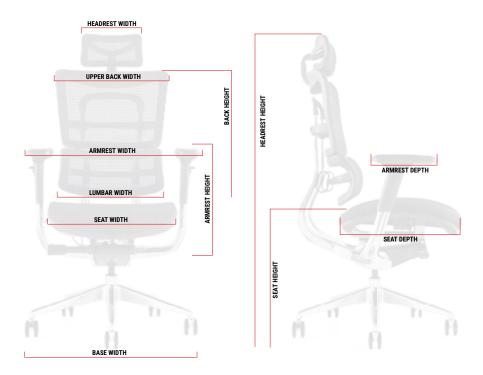






ACCESSORY: MESH FOOT STOOL Height-adjustable

i29 is also available in a range of coloured meshes, leathers and fabrics subject to longer lead times.



D	IN	IEN	IS	0	NS
-			1.		

Designed to adjust to most anthropometric measurements

### WIDTH HEIGHT ADJUSTMENT

ERGONOMIC HEADREST DIMENSIONS

	270	
HEIGHT ADJUSTMENT	90-130	mm
ANGLE	40	0
EXECUTIVE HEADREST DIMENSIONS		
WIDTH	400	mm
HEIGHT	185-220	mm
BACK DIMENSIONS		
UPPER BACK WIDTH	500	mm
LUMBAR WIDTH	440	mm
HEIGHT (5 SETTINGS)	570-620	mm
ANGLE	45	0
SEAT DIMENSIONS		
STANDARD HEIGHT ADJUSTMENT	440-530	mm
OPTIONAL TALL STEM HEIGHT ADJUSTMENT	480-570	mm
WIDTH	490	mm
DEPTH	510-550	mm
4D ARMREST DIMENSIONS		
WIDTH	460-520	mm
DEPTH	270-320	mm
HEIGHT ADJUSTABLE (6 SETTINGS)	150-230	mm
ANGLE	40	0
BASE DIMENSIONS		
DIAMETER Ø	700	mi

270

mm



## F94 101 IS THE CHAIR FOR EVERY SCENARIO; FOR EVERY WORKSPACE ENVIRONMENT.

Simple and intuitive controls make it easy to adjust with minimal training, helping everyone to actively sit properly.



The F94's pictorial buttons make it easy to adjust height, seat-slide and tilt. Dynamic movement is essential to encouraging blood flow throughout the body – the direct tension control below the pictorial buttons adjusts to balance the chair for all users weighing 8 to 23.5 stone.

Designed to encourage healthy seated posture, F94's integrated lumbar curvature offers superb lower back support with an extra lumbar panel to adjust perfectly within the 6 ratchet positions. The top of the back offers full thoracic support (upper back and shoulders) which are often neglected.

The F94 is built to last with a polished aluminium base as standard and is upholstered as full mesh or with a fabric seat option.

The F94's arms can be removed easily leaving the design uncompromised and safe for users. Another useful option is a coat hanger which can be attached to the back.

The optional executive headrest offers a larger headrest for comfort and the ergonomic headrest provides additional adjustment and more concentrated support.



HOOD

It supports my lower back really well and has stopped me from slouching too.



## **FEATURES**

Simple and intuitive controls mean it is easy to adjust with minimal training, helping everyone to actively sit properly. 10 year warranty.

### **AT A GLANCE**

Thoracic Support (upper back and shoulders) Integrated adjustable lumbar panel (removable) Ergonomic shaped back on ratchet Tension control in Dynamic Mode Waterfall seat for behind the knee comfort 3D adjustable arms Adjustable headrests Pictorial buttons – simple and easy to adjust







WITHOUT HEADREST Shown with mesh seat WITH ERGONOMIC HEADREST Shown with fabric seat WITH EXECUTIVE HEADREST Shown with mesh seat

## WITH SEAT SLIDE FUNCTIONALITY AND INTUITIVE CONTROLS, THE F94 101 OFFERS AN ENHANCED TASK SEATING EXPERIENCE.

- A Optional headrests with height and angle adjustment (can be retro-fitted).
- **B** Upper back designed for great thoracic support.
- C Height adjustable (5 settings) backrest.
- D Integrated lumbar supporting lower back. Removable height-adjustable Lumbar Panel.
- E Robust soft-weave mesh upholstery for ventilation and pressure distributions.
- F Intuitive, pictorial three lever control to activate seat height, seat slide and dynamic movement.
- G Extendable direct tension control.
- H Synchronised mechanism at 2:1 ratio.
- I Rounded waterfall seat front.
- J 3D Multifunctional (height, depth, angle) arm rests with soft touch pads. Width can be set during build. (Arms can be removed).
- K Aluminium five-star base as standard.



## **FAST-TRACK SPEC**

We believe passionately in the benefits of using mesh upholstery on our products due to the practical and health benefits which include hygiene, comfort, ventilation, support and durability. Hood fast-track F94 101 chairs offer black soft weave mesh on both the seat and back, as well as a contoured foam upholstered seat option in black fabric.







ERGONOMIC HEADREST Height & tilt adjustment

EXECUTIVE HEADREST Height adjustment





B

UPHOLSTERED CUSHION SEAT Fabric upholstery

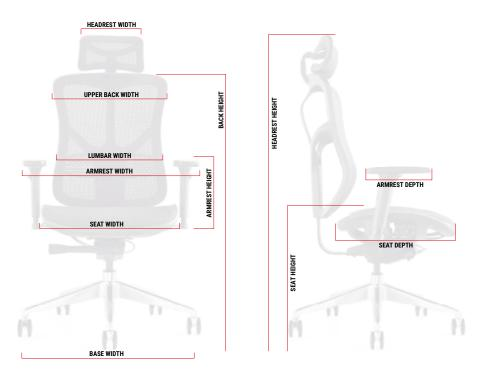






ACCESSORY: MESH FOOT STOOL Height-adjustable

F94 is also available in a range of coloured meshes, leathers and fabrics subject to longer lead times.



### **DIMENSIONS**

Designed to adjust to most anthropometric measurements

### ERGONOMIC HEADREST DIMENSIONS

ERGONOMIC READREST DIMENSIONS		
WIDTH	270	mm
HEIGHT ADJUSTMENT	90-130	mm
ANGLE	40	0
EXECUTIVE HEADREST DIMENSIONS		
WIDTH	400	mm
HEIGHT	185-220	mm
BACK DIMENSIONS		
UPPER BACK WIDTH	500	mm
LUMBAR WIDTH	440	mm
HEIGHT (5 SETTINGS)	570-620	mm
ANGLE	45	0
SEAT DIMENSIONS		
STANDARD HEIGHT ADJUSTMENT	440-530	mm
OPTIONAL TALL STEM HEIGHT ADJUSTMENT	480-570	mm
WIDTH	500	mm
DEPTH	490-560	mm
3D ARMREST DIMENSIONS		
WIDTH	270-320	mm
DEPTH	250-300	mm
HEIGHT ADJUSTABLE (6 SETTINGS)	190-240	mm
ANGLE	40	0
BASE DIMENSIONS		
DIAMETER Ø	700	mm



# THE C19 IS THE ULTIMATE CONTRACT CHAIR.

This exceptionally comfortable, great value contract chair feautures ergonomic design and adjustment without compromising on style. 5 year warranty.



We asked our dealers 'what is missing in the Hood portfolio?' - the feedback was that our seating collection needed a quality, value-for money, stylish contract chair. We paid attention and developed a new product to meet this criteria.

The C19 task chair is the result of this development process.

Drawing from our experience and knowledge of the marketplace and from the leading features of our other products, we have created a chair that delivers on comfort, design, ease of use and ergonomics. We have achieved this while hitting a target price point that make it incredibly competitive in the marketplace. The C19 task chair comes with a mesh tall back and upholstered seat pad as standard. With its clean aesthetics and easy-to-use design, the C19 offers intuitive ergonomic functionality alongside fantastic value and comfort for a wide range of user heights. The C19 boasts an intuitive mechanism with two easy-to-use pictorial controls on the right-hand side to operate seat height and dynamic movement. The C19's buttons make it easy to adjust seat height and tilt. Dynamic movement is essential to encourage blood flow throughout the body – the direct tension control below the seat adjusts to balance the chair for users between 8 and 23.5 stone.

Designed to encourage healthy posture, the C19's lumbar panel adjusts easily to offer great lumbar support. The C19's 3-dimensional arms with soft-touch pads can be removed easily leaving the design uncompromised and safe for users.

The C19 is built to last with interchangeable parts. We can also offer a mesh seat option and 56 different textile option, subject to lead times, enabling each customer to specify the chair to suit their requirements and style.



**G** Staggeringly comfortable for such a simple chair.



## **FAST-TRACK SPEC**

The Fast-track C19 comes with a soft weave black mesh back and contoured foam seat in black fabric for comfort, ventilation, support and durability.



C19 is also available in a range of coloured meshes, leathers and fabrics subject to longer lead times.





Designed to adjust to most anthropometric measurements

### BACK DIMENSIONS

UPPER BACK WIDTH	400	mm
LUMBAR WIDTH	460	mm
LUMBAR HEIGHT	90-160	mm
HEIGHT	560	mm
ANGLE	45	0

#### SEAT DIMENSIONS

STANDARD HEIGHT ADJUSTMENT	440-530	mm
OPTIONAL TALL STEM HEIGHT ADJUSTMENT	480-570	mm
WIDTH	510	mm
DEPTH	490	mm

### **3D ARMREST DIMENSIONS**

WIDTH	270-320	mm
DEPTH	250-300	mm
HEIGHT ADJUSTABLE (6 SETTINGS)	190-240	mm
ANGLE	40	0

#### **BASE DIMENSIONS**

DIAMETERØ	700	mm

## **TEXTILES**


Hood Seating hold the i29, F94 and C19 chairs in stock in soft weave black mesh\* and black fabric\*\* to allow us to meet our next-day delivery pledge. We also offer our ranges in a selection of durable and contemporary textiles from patterned meshes to luxurious leather and soft fabric subject to longer lead times.



### SOFT WEAVE MESH

BLACK*	TAUPE	WHITE	WINE	VIVID RED	ORANGE	PARAKEET	ROYAL BLUE
W21	W20	W26	W27	W22	W23	W24	W25

### **DIAMOND MESH**



LEAF MESH

的評例			政策的				
BLACK	STEEL GREY	WHITE	RED	ORANGE	PEAR	SKY BLUE	BLUE
W61	W60	W67	W62	W63	W64	W65	W65-1

### **KITE MESH**

.....



### STRIPE MESH

BLACK	STEEL GREY	RED	BRONZE	BLACK	STEEL GREY	RED	GREEN
W31	W30	W32	W33	W71	W70	W72	W74

JUNGLE MESH

TRIANGLE	E MESH			LEATHER			
STEEL GREY W80	RED W82	GREEN W84	AQUA BLUE W85	BLACK P02	DARK BROWN P01	TAN P04	VIVID RED P03

### FABRIC

BLACK**	GREY	LIGHT GREY	WINE	VIVID RED	BURNT ORANGE	PALE LIME	BLUE

Colours may not be exact due to print processes. Please speak to your Hood Seating representative for upholstery samples. For matching colour options, select matching fabric names (example: W27 Wine and B46 Wine).





### creating imaginative solutions... ...providing inspirational working environments

# SAY HELLO WE ARE HERE TO HELP

### 0114 229 3080

📈 sales@bi-direct.co.uk



 $(\mathbf{O})$ 

www.bi-direct.co.uk

Unit 4 Dore House Business Park, 19 Orgreave Place Sheffield, South Yorkshire, S13 9LU